Meeting Agenda | Finance Committee

Wednesday, February 19, 2025 7:00 p.m. Zoom Meeting See Below for Access Information

1.	Convene meeting and roll call of participants	5 min
2.	Public comment	5 min
3.	Meeting Minutes – January 15, 2025	5 min
4.	General Fund Forecast Update	30 min
5.	Project Updates	10 min
6.	Mayor & Council Compensation for FY 2025/26	40 min
7.	Committee Business	5 min
8.	Good of the order	1 min

How to participate

This meeting will be conducted electronically using Zoom, an online meeting platform. The meeting structure complies with ORS 192.610 to 192.690.

Please note: Instructions for citizens wishing to testify during this Finance Committee meeting are as follows:

- Written testimony: Please send your written testimony to Budget and Finance Director, Elizabeth McCann at <u>Budget&Finance@GreshamOregon.gov</u> no later than 24 hours before the meeting to allow the testimony to be forwarded to the Finance Committee.
- Oral testimony: Please register your name, email address, phone number and subject matter to Budget and Finance
 Director, Elizabeth McCann at Budget&Finance@GreshamOregon.gov no later than 24 hours before the meeting.
- Persons who are unable to access the meeting via Zoom are encouraged to notify the City by calling 503-618-2445,
 24 hours in advance of the meeting so that the City can provide alternate arrangements.

Meeting log-in or call-in information to access the meeting:

Click the link to join:

https://greshamoregon.zoom.us/j/83110477252?pwd=w8PGmq84Lllw9R4aBkUXPkzUGZ0K6B.1 Passcode: jJyQftdU43

One tap mobile :

+16699006833,,83110477252#,,,,*5582215666# US (San Jose) +12133388477,,83110477252#,,,,*5582215666# US (Los Angeles)

Telephone: +1 669 900 6833 US or +1 213 338 8477 US or +1 253 215 8782 US or +1 646 876 9923 US

Webinar ID: 831 1047 7252 Passcode: 5582215666 Finance Committee | City of Gresham

4. General Fund Forecast Update

Presented by Elizabeth McCann, Budget & Finance Director and Ian Peterson, Sr Financial Analyst

Staff will provide an update for the current General Fund forecast.

Requested Action: Information only

5. Project Updates

Presented by Elizabeth McCann, Budget & Finance Director

Committee members and staff will provide updates on the status of various projects and other key initiatives that are underway. This may include reporting on the activity of other committees or workgroups where relevant as well as special Finance Committee projects.

Requested Action: Information and Committee Discussion

6. Mayor & Council Compensation for FY 2025/26

The Finance Committee is tasked to annually prepare and approve a Compensation Schedule for the Mayor and City Councilors. The attached materials provide information to assist in this process for Fiscal Year 2025/26.

Requested Action: Committee Discussion and possible Decision on FY 2025/26 compensation schedule

Meeting Date: February 19, 2025

Agenda Item: 3. Meeting Minutes - January 15, 2025

Attached are the minutes for the January 15, 2025 Finance Committee meeting. Please review them prior to the meeting. Approval of the minutes will be included on the agenda.

City of Gresham Finance Committee Wednesday, January 15, 2025, 7:00 p.m. **Zoom Meeting Minutes**

Finance Committee Members Present:

Mike Schultze, Vice-Chair Theresa Tschirky, Chair Rusty Allen Jan Baker Nick McWilliams

Finance Committee Members Absent:

None

Council Liaison in Attendance:

Janine Gladfelter

Staff Members in Attendance:

Elizabeth McCann, Director of Budget & Finance Susan Brown, Finance & Accounting Services Manager Gatlin Hawkins, Partner, Isler CPA

Christina Ott (Recording Secretary)

1. Convene Meeting and Roll Call

The meeting was convened at 7pm by Chair Tschirky.

2. Public Comment

None

3. Meeting Minutes – December 18, 2024

There was a motion made by Ms. Baker and seconded by Mr. Allen to:

"Approve the December 18, 2024 Meeting Minutes as presented."

Motion passes unanimously.

4. 2025 Finance/Budget Committee Calendar

Ms. McCann began by sharing topics that could be discussed over the course of the next year. All topics are tentative and subject to change.

- January: Fiscal Year 2023/24 Audit Report
- February: Annual Council Compensation Review
- March: Capital Improvement Program Review
- April: Cancellation of the Finance Committee Meeting in lieu of the Budget Committee.
- May: Investment Performance Report (Spring)
- June: Investment Policy Review
- July: No topics scheduled; however Vice-Chair elections will take place
- August: no topics scheduled
- September: Financial Sustainability topics
- October: Supplemental Budget Review
- November: Investment Performance Report (Fall) and Annual Property Tax Updates
- December: No topics scheduled

Chair Tschirky asked if during the financial sustainability topics there any inclusion of the financial policies would be that Ms. Monohon has been working on.

Ms. McCann responded that there is nothing on the agenda yet, but Ms. Monohon is continuing to work on the policy update and it will be scheduled as the work progresses.

5. Fiscal Year 2023/24 Annual Financial Audit Report

Mr. Hawkins began with his presentation.

Mr. Hawkins then opened it up to the Finance Committee for questions and comments. There were no questions or comments.

6. Annual Comprehensive Financial Report Review

Ms. Brown Began with her presentation.

"Presentation can be seen as a part of Attachment A"

Ms. Brown then opened it up to the Finance Committee for questions and comments. There were no questions or comments.

7. Project/Other Updates

Ms. McCann began sharing some updates with the committee.

Finance Committee | City of Gresham

- Upcoming Request for Proposals, the first one being for investment advisor services and the other being for audit services. Ms. Brown's group will facilitate both those processes. Staff is will be requesting for a volunteer from the committee to assist in the review process for each of the Request for Proposals.
- Applications are being accepted for the 2 vacancies of the Finance Committee.
- Applications are being accepted for the Public Safety Levy Advisory Committee. Up to 3 members of the Finance Committee can be included in the membership of this committee.

8. Committee Business

Chair Tschirky reminded the committee that the February meeting will include annual Council Compensation review process. She will share any information that she gathers regarding other jurisdiction's compensation as context for Gresham's process.

9. Good of the order

None

10. Meeting Adjournment

The meeting was adjourned by Chair Tschirky at 7:49pm. Th next Finance Committee meeting will take place on February 19, 2025 at 7pm.

Theresa Tschirky, Chair	Christina Ott, Recording Secretary

Meeting Date: February 19, 2025

Finance Committee | City of Gresham

Agenda Item: 6. Mayor & Council Compensation for FY 2025/26

The Finance Committee is responsible for the compensation schedule for Mayor and Council as established in Gresham Revised Code (GRC) sections 2.40.025 and 2.40.027. Attached is background documentation and data to assist the Finance Committee during their process to establish the Mayor & Council Compensation for FY 2025/26.

Attachments:

Attachment A: Mayor & Council Compensation Background

Attachment B: City of Gresham Mayor Summary Salary & Compensation Information Attachment C: City of Gresham Councilor Summary Salary & Compensation Information Attachment D: Multnomah County Chair Summary Salary & Compensation Information

Attachment E: Metro Councilor Summary Salary & Compensation Information

Attachment F: CPI-W data for calendar years 2023 and 2024

Attachment G: Compensation Information Compiled by Theresa Tschirky

Sample COLA motion:

Move to approve a cost-of-living adjustment of X.X% applied to the monthly salary of Mayor, Council President, and Councilors rounded up to the next dollar.

Mayor and Council Compensation

Review and Update

For Fiscal Year 2025/26

Purpose

The Finance Committee is responsible for the compensation schedule for Mayor and Council as established in Gresham Revised Code (GRC) sections 2.40.025 and 2.40.027. These code sections were enacted June 18, 2015 following the approval of Measures 26-166 and 26-167 by Gresham voters. These measures state that the Finance Committee shall provide oversight and control over the compensation and shall annually prepare and approve a compensation schedule. An upper limit for the salaries is also specified.

Background

Ballot Measures - May 2015

- Measures 26-166 and 26-167 were placed on the May 19, 2015 ballot and were approved by Gresham voters by a wide margin – over 70% for the Mayor and over 66% for Councilors
- Charged the Finance Committee with approving a compensation schedule
- Ballot measures established salary caps for the Mayor and for Councilors based respectively on compensation for the Chair of the Multnomah County Board of Commissions and an elected Metro Councilor

Finance Committee Process – Summer/Fall 2015

- Seven public meetings were held between May and October to review information, hear public comment, discuss concepts and review preliminary conclusions
- Topics explored included the difference between salary and compensation, various rules regarding insurance and retirement benefits, and details regarding the established compensation for the Multnomah County Chair and Metro Councilor positions
- Discussions also considered the roles of Mayor and Council and the role of the Finance Committee

Determination and Updates

Fiscal Year	FC Meeting	Action
2015/16	October 2015	Adopted Compensation Schedule
2016/17	January 2016	 No changes due to short period since initial adoption. Committee noted that compensation for the County Chair and Metro Councilor positions had only minimal changes.
2017/18	March 2017	 Mayor salary reset to \$60,000 Councilor salary reset to \$20,000 Council President salary addition reset to \$1,200

2018/19	January 2018	No changes
2019/20	February 2019	 Mayor salary reset to \$61,200. Health/Dental insurance coverage increased to 50% of selected coverage. Councilor salary reset to \$25,000. Council President salary addition reset to \$2,400
2020/21	January 2020	No changes
2021/22	January 2021	No changes
2022/23	January 2022	 Mayor salary reset to \$63,648 Councilor salary reset to \$26,000. Health/Dental insurance coverage increased to 50% of selected coverage. Council President salary addition reset to \$2,496
2023/24	January 2023	 Cost-of-living adjustment for all salaries of 4.0% Employee Match of Paid Leave Oregon to be "picked up" by the city
2024/25	January 2024	 Cost-of-living adjustment for all salaries of 3.3% with minor rounding as needed for the payroll system

See Attachments B and C for further details regarding compensation for the Mayor and Councilor positions since 2015.

Options for Fiscal Year 2025/26

Finance Committee may consider the following options for Fiscal Year 2025/26:

- a. Extend the existing compensation schedule with no changes
- b. Modify the existing compensation schedule to reflect a cost-of-living adjustment
- c. Modify the existing compensation schedule to reflect other considerations as determined by the Committee

Based on prior Committee discussion and feedback, if a version of option (c) is being recommended, deferral of formal action until the March 19, 2025 Finance Committee meeting may be preferred to allow for further input and discussion.

Additional Information

Salary Caps

The ballot measures authorizing compensation for Mayor and Council included language that placed a cap on salaries.

a. The salary for the Mayor may not exceed 45% of the total compensation for the Multnomah County Chair. As of January 1, 2025, the cap is calculated to be \$135,360 per year (see Attachment D). The current salary for the Mayor of \$68,400 is within the cap.

b. The salary for Councilors may not exceed 45% of the total compensation for a Metro Councilor. As of January 1, 2025, the cap is calculated to be \$44,212 per year (see Attachment E). The current salary for Councilors of \$27,936 is within the cap. The additional salary of \$2,688 per year for serving as Council President also fits within the cap.

Cost of Living Index

The January 2024 to December 2024 index is 2.8%. (CPI-W, All Items, All Cities, Not Seasonally Adjusted)

Comparisons with Other Jurisdictions

Processes used by other jurisdictions vary widely, and most have limited documentation available. Also, comparisons across cities can be challenging, as many differences and influencing factors may exist. These can include governmental structure, size and scope, various geographic considerations, and local economic factors as well as any underlying purposes or goals for the compensation schedule.

Salary Commissions

Multnomah County and Lane County in Oregon, as well as the City of Vancouver in Washington, have established salary commissions to determine compensation for their elected officials. Websites for each of these entities include meeting agendas and minutes as well as published reports regarding their processes and conclusions. While not directly comparable to the City of Gresham and the task of the Finance Committee, the reports do offer insight into considerations and conclusions drawn by other groups. It should be noted, however, that since these are stand-alone committees, some of the content is related to the selection of members and the procedures of operation. Since the Finance Committee for Gresham exists separate from the Mayor and Council compensation discussion, those protocols have already been established elsewhere.

Comparison with Other Cities - Oregon

Staff requested information regarding compensation for Elected Officials from the following six cities within Oregon: Salem, Eugene, Bend, Hillsboro, Beaverton and Medford. These cities, together with Gresham, are the largest cities within Oregon, excluding Portland. As a result, they are the most likely to be somewhat comparable.

Responses were as follows:

• Eugene – Beginning on July 1, 2001, the Mayor began receiving a stipend of \$18,000 per year and the City Councilors began receiving a stipend of \$12,000 per year. According to Eugene's charter, these amounts are automatically adjusted each year based on CPI. Current amounts are \$28,918 per year for the Mayor and \$18,977 per year for Councilors.

- Hillsboro Current amounts are \$48,000 per year for the Mayor, \$15,600 per year for Council President, and \$12,600 per year for Councilors. Additional stipends are allowed for expenses and technology support, totaling \$6,180 per year for the Mayor and \$900 per year for Councilors. Amounts are reviewed periodically by the Budget Committee and adopted via Council resolution.
- Salem and Medford do not offer compensation at this time.
- Responses have not been received from Beaverton and Bend at this time.

Comparison with Other Cities – Washington

Attachment F includes information gathered by the City of Vancouver, Washington and part of their most recent salary review efforts as well as other information gathered by Committee member Theresa Tschirky.

Review of Past Discussion Topics – 2015 to Present

Fiscal Year 2024/25 will represent the tenth year of Mayor and Council compensation. Recognizing that the Finance Committee membership changes over time, what follows is a recap of several of the topics that have been discussed during the previous years. The intent is to provide context to inform future discussions.

Purpose and Goal of Compensation

- The Committee recognized that serving as Mayor or Councilor requires a significant time investment and acknowledged that elected officials may have less time to dedicate toward family, business or other obligations as a result.
- The Committee desired to make the elected positions more accessible to those who may not otherwise have the ability to serve due to financial constraints.
- Access to health and dental insurance was considered highly important. Coverage of 50% of the
 cost is consistent with the City's current benefit structure for employees working 20 hours per
 week. Past discussions also indicated a desire for the salaries to be adequate to allow for
 withholding of any required taxes plus the Elected Official's 50% share of health/dental costs.
- During the initial round of public meetings, the Committee heard testimony from past elected
 officials. One key message was that the ability to effectively advocate on behalf of the City in
 regional or national forums was enhanced by the implied value that compensation provides.
- The Committee recognized that there are many ways individuals can choose to be of service and
 contribute to the community, and to some extent there is competition for dedicated individuals.
 Compensation is one way to make the positions of Mayor and Councilor attractive and
 accessible. At the same time, a service-oriented or volunteer mindset is still considered highly
 important.
- The following language from the 2022 Salary Commission for Multnomah County offers a concise philosophy similar to what has been discussed by the Finance Committee:
- "Typically an organization will consider three factors when designing compensation programs.
 These are the ability for an organization to 1) attract, 2) retain and 3) motivate employees.
 Attracting talent for the [Board of County Commissioners] is limited to the local area so salary comparability with other jurisdictions to a certain extent is not relevant. Nevertheless, this
 Salary Commission believes that an equitable and competitive salary will attract a larger number

of highly qualified individuals to run for, and be willing to serve in, these and other elected offices." (From Methodology and Findings, Item 9, page 11)

Salary versus Compensation

- The Committee recognized that there is a difference between salary and compensation.
 Compensation is broader and includes non-salary items such as health insurance and retirement contributions.
- The ballot measures used both words, and while there was no information provided indicating the reasoning, the presumption was that the choice of words was intentional.
- When calculating the size of the caps, compensation is used. However, only the salary for the Mayor and Councilors is considered when determining compliance with the caps.

Job Performance and the Role of the Committee

- The Committee recognized that their role was to establish a compensation schedule only. The
 Committee was not tasked with evaluating the performance of Elected Officials. That
 responsibility was recognized as belonging to the voters within the City of Gresham.
- The following statement from the 2022 Salary Commission for Multnomah County offers language related to what has been discussed by the Finance Committee:
- "[Board of County Commissioners] salaries relate to the office and not to persons. In other
 words, the salaries are based on what the job is worth and because it does not include a 'pay for
 performance' model, it is not a measure of the worth of the individual who occupies the
 position." (From Methodology and Findings, Item 8, page 11)

Time Commitment – Full-Time versus Part-Time

- The Committee recognized that there is not a requirement for Elected Officials to document the
 hours spent on behalf of the City of Gresham. They also recognized that there can be a wide
 variation in time expended. Whether the time spent by an individual Elected Official was
 considered to be adequate was believed to be a determination for voters, and not for
 Committee members.
- Two exceptions need to be noted:
 - First, for the purpose of determining eligibility to participate in retirement benefits (i.e., PERS), the positions <u>must</u> be at least half-time. The Committee concurred that the halftime threshold was met.
 - Second, the Committee also concurred that the positions were <u>not</u> full-time. This
 determination was necessary to avoid unintended restrictions or penalties in certain
 special circumstances. (Specifically, this determination allows a PERS retiree to serve as
 an Elected Official without inadvertently impacting retirement benefits.) It should also
 be noted that this determination was not made to benefit or favor any known individual.
 Rather it was included to avoid the exclusion of an entire group of potential candidates.

• Given these exceptions, any future proposed modification to the language regarding full-time versus part-time status should be thoroughly reviewed for implications prior to adoption.

Role of the Salary Caps

- The Committee has reviewed the positions identified as caps Multnomah County Chair and Metro Councilor – and has sought to understand whether there is any relationship between the two positions and/or between the compensation for the two positions. No clear relationship has been identified.
- The Committee recognized that the two cap positions have very different processes for establishing their compensation. The compensation for the County Chair is determined by a Salary Commission that meets every two years. Compensation for a Metro Councilor is set at one-third of the salary for an Oregon Circuit Court Judge. The judicial salaries are set by legislative action, which may or may not happen on a regular basis. Because of the different processes, it appears that the compensation for the two caps is growing further apart over time.
- The Committee has often discussed whether there should be a relationship or proportionality between the Mayor and Councilor salaries and their respective caps. For example, if the cap for the Mayor's position were three times the cap for the Councilor positions, should the resulting salaries align with that proportionality. Or as another example, if the Mayor's salary is a certain percentage of that cap, then should the Councilor's salaries be a similar percentage of their cap.
- These discussions have ultimately been inconclusive, due to the significant differences in how the salaries are set for the positions of Multnomah County Chair and Metro Councilor. Given those differences, consideration of proportionality has not led to consistent results across time, and has not generally been supported by the Committee.

Term of Office versus Timing of Compensation Decisions

- The Committee recognizes that they are determining compensation schedules on an annual basis for each fiscal year. However, Elected Officials serve for four-year terms. As a result, changes may occur to compensation while an individual is part-way through their term of service. This has not been a concern to date, as compensation has either remained flat or increased in some manner each year.
- Should a situation arise, however, where a reduction in compensation was considered, the
 effective date would be of concern. Some salary commissions have addressed this issue by
 stating that decreases would not go into effect until the commencement of a new term of office.
- While that language addresses the previously mentioned concern, it raises a second concern.
 With staggered terms (that is, terms of office are offset so typically only three or four of the
 seven positions are up for election at the same time), the compensation could be different for
 Councilors based on their election date, even though they are essentially performing the same
 job function.
- The Committee acknowledged these concerns without reaching any conclusion. The Committee also did not indicate a need to pursue discussion further as no reductions were being considered at this time.

ATTACHMENT B

		City of Gresham Mayor										
	FY16/17	FY17/18	FY18/19	FY19/20	FY20/21*	FY21/22	FY22/23	FY23/24	FY24/25			
Salary	50,000	60,000	60,000	61,200	61,200	61,200	63,648	66,194	68,400			
Health & Dental Pension (Match)	,	4,511 -	4,200 -	12,797 -	12,797 -	13,975 -	14,356	15,682 -	17,117 -			
Other	-	382 397 410										
Annual Total	54,417	64,511	64,200	73,997	73,997	75,175	78,386	82,273	85,927			

City of Gresham Mayor

Salary Cannot exceed 45% of total compensation for County Chair

Health, Dental & Vision For FY16/17 - FY18/19, amount is 1/2 of individual coverage

Beginning FY19/20, amount is 1/2 of coverage level selected

Amount shown is 1/2 of full family coverage

Pension Elected official must pay 6% if they choose to participate

Other Beginning FY22/23, the employee portion of Paid Leave Oregon is included

* Note: health/dental benefit details were not updated in the 1/1/2021 column

ATTACHMENT C

		City of Gresham Councilor*									
	FY16/17	FY17/18	FY18/19	FY19/20	FY20/21**	FY21/22	FY22/23	FY23/24	FY24/25		
Salary Health & Dental	14,000 4,417	20,000 4,511	20,000 4,200	25,000 4,468	25,000 4,468	25,000 4,886	26,000 14,356	27,040 15,682	27,936 17,117		
Pension (Match) Other Annual Total	- - 18,417	24,511	24,200	29,468	- - 29,468	- - 29,886	156 40,512	162 42,885	168 45,221		

City of Gresham Councilor

Salary Cannot exceed 45% of total compensation for Metro Councilor

Health, Dental & Vision Prior to FY22/23, amount is 1/2 of individual coverage only

Beginning in FY22/23, amount is 1/2 of coverage level selected

Amount shown is 1/2 of full family coverage

Pension Elected official must pay 6% if they choose to participate

Other Beginning FY22/23, the employee portion of Paid Leave Oregon is included

* Council President receives an additional salary For FY16/17 - FY18/19 - \$1,200 per year For FY19/20 - FY21/22 - \$2,400 per year For FY22/23 - \$2,496 per year Beginning FY23/24 - \$2,595 per year

** Note: health/dental benefit details were not updated in the 1/1/2021 column

ATTACHMENT D

		Multnomah County Chair									
	As of 7/1/15	As of 1/1/16	As of 1/1/17	As of 1/1/18	As of 1/1/19	As of 1/1/20	As of 1/1/21*	As of 1/1/22	As of 1/1/23*	As of 1/1/24	As of 1/1/25
Salary	150,704	150,704	169,774	173,509	179,755	186,766	186,766	189,754	207,486	217,860	247,554
Health & Dental	24,456	25,053	23,809	24,274	27,050	27,638	27,638	26,893	26,893	34,403	37,593
Pension (Match)	9,042	9,042	10,186	10,411	10,785	11,206	11,206	11,385	12,449	13,072	14,853
Other	800	800	800	800	800	800	800	800	800	800	800
Annual Total	185,002	185,599	204,569	208,994	218,390	226,410	226,410	228,833	247,629	266,135	300,800
	x 0.45	x 0.45	x 0.45	x 0.45	x 0.45	x 0.45	x 0.45	x 0.45	x 0.45	x 0.45	x 0.45
Salary Cap	83,251	83,520	92,056	94,047	98,276	101,885	101,885	102,975	111,433	119,761	135,360

Multnomah County Chair

Salary Salary is set by County Elected Officials Salary Commission on a regular basis

Health, Dental & Vision Provides for full family coverage. Amount shown is County Share

Pension County pays 6% on behalf of elected official

Other Estimate for cell phone & life insurance

^{*} Note: health/dental benefit details were not updated in the 1/1/2021 or 1/1/2023 columns

ATTACHMENT E

						Metro Cound	cilor				
	As of 7/1/15	As of 1/1/16	As of 1/1/17	As of 1/1/18	As of 1/1/19	As of 1/1/20	As of 1/1/21*	As of 1/1/22	As of 1/1/23*	As of 1/1/24	As of 1/1/25
Salary	41,489	42,423	43,156	43,156	46,925	47,379	49,045	52,852	54,492	58,036	61,836
Health & Dental	24,409	24,409	24,188	24,188	28,313	26,320	26,320	29,703	29,703	32,043	35,612
Pension (Match)	2,489	2,545	2,589	2,589	2,816	2,843	2,943	-	-	-	-
Other	800	800	800	800	800	800	800	800	800	800	800
Annual Total	69,187	70,177	70,733	70,733	78,854	77,341	79,108	83,355	84,995	90,879	98,248
						_				-	
	x 0.45	x 0.45	x 0.45	x 0.45	x 0.45						
Salary Cap	31,134	31,580	31,830	31,830	35,484	34,804	35,599	37,510	38,248	40,896	44,212

Metro Councilor

Salary Salary is set at 1/3 of Oregon Circuit Court Judge which is set by the State

Health, Dental & Vision Insurance provides for full family coverage

Amount shown is Metro Share

Pension Metro historically paid 6% on behalf of elected official; no longer applies to new employees so amount set to zero as of 1/1/2022

Other Estimate for cell phone, life insurance & long term disability

^{*} Note: health/dental benefit details were not updated in the 1/1/2021 OR 1/1/2023 columns



Databases, Tables & Calculators by Subject



Data extracted on: February 13, 2025 (12:44:12 PM)

Consumer Price Index for Urban Wage Earners and Clerical Workers (CPI-W)

Series Id: CWUR0000SA0,CWUS0000SA0

Not Seasonally Adjusted

Series Title: All items in U.S. city average, urban wage earners and clerical workers, not seasonally adjusted

Area: U.S. city avera
Item: All items
Base Period: 1982-84=100

Download: XISX

Year	Jan	Feb	Mar	Apr	May	Jun	Jul	Aug	Sep	Oct	Nov	Dec	HALF1	HALF2
2023	293.565	295.057	296.021	297.730	298.382	299.394	299.899	301.551	302.257	302.071	301.224	300.728	296.692	301.288
2024	302.201	304.284	306.502	307.811	308.163	308.054	308.501	308.640	309.046	309.358	308.998	309.067	306.169	308.935

12-Month Percent Change

Series Id: CWUR0000SA0,CWUS0000SA0

Not Seasonally Adjusted

Series Title: All items in U.S. city average, urban wage earners and clerical workers, not seasonally adjusted

Area: U.S. city average All items

Base Period: 1982-84=100

Download: XISX

Year	Jan	Feb	Mar	Apr	May	Jun	Jul	Aug	Sep	Oct	Nov	Dec	HALF1	HALF2
2023	6.3	5.8	4.5	4.6	3.6	2.3	2.6	3.4	3.6	3.1	3.0	3.3	4.5	3.2
2024	2.9	3.1	3.5	3.4	3.3	2.9	2.9	2.4	2.2	2.4	2.6	2.8	3.2	2.5

U.S. BUREAU OF LABOR STATISTICS Postal Square Building 2 Massachusetts Avenue NE Washington, DC 20212-0001

 $\label{templace} \textit{Telephone:1-202-691-5200}_ \ \textit{Telecommunications} \ \textit{Relay Service:7-1-1}_ \ \underline{\textit{www.bls.gov}} \quad \underline{\textit{Contact Us}}$

Jan-25

City	Population	Mayor Salary Month	Mayor Salary Year	Mayor Pro Tem Month	Mayor Pro Tem Year	Council Salary Month	Council Salary Year	Mayor to Council Ratio	
Tacoma	225,100	\$9,766	\$117,192	\$5,512	\$66,144	\$4,960	\$59,520	96.90	
Vancouver	202,600	\$3,163	\$37,956	\$2,750	\$33,000	\$2,474	\$29,688	27.85	no increase for 2025 or 2026
Bellevue	155,000	\$2,829	\$33,948	\$2,539	\$30,468	\$2,394	\$28,728	18.17	
Spokane Valley	108,800	\$2,250	\$27,000		\$0	\$1,800	\$21,600	25.00	no change
Yakima	99,370	\$1,375	\$16,500	\$1,175	\$14,100	\$1,075	\$12,900	27.91	no change
Kirkland	96,710	\$4,000	\$48,000		\$0	\$3,200	\$38,400	25.00	significant increase
Kennewick	87,120	\$1,600	\$19,200	\$1,500	\$18,000	\$1,400	\$16,800	14.29	
Pasco	82,220	\$1,450	\$17,400		\$0	\$1,115	\$13,380	30.04	no change
Sammamish	68,410	\$1,476	\$17,709	\$1,320	\$15,840	\$1,320	\$15,840	11.80	no change
Lakewood	64,620	\$1,855	\$22,260	\$1,740	\$20,880	\$1,625	\$19,500	14.15	
Richland	64,700	\$1,519	\$18,228			\$1,269	\$15,228	19.70	added this year
Gresham	114,164	\$5,700	\$68,400	\$2,552	\$30,624	\$2,328	\$27,936	144.85	
Eugene	177,900	\$2,909	\$27,476			\$1,581	\$18,009	52.57	
Hillsborro	106,633	\$4,000	\$48,000	\$1,300	\$15,600	\$1,050	\$12,600	280.95	adopted 2021
Tigard	55,900	\$4,795	\$57,542		n/a	\$629	\$7,551	662.04	
St. Helen	14,437	\$1,388	\$16,656	\$1,110	\$13,320	\$925	\$11,100	50.05	adopted 2023





Salary Review Commission

Kelsey Sanfilippo

Classification & Compensation Analyst Human Resources July 2, 2024




Information Requested

- CPI-W
- Comparator City Salary Info
- City Employee COLA
- Review of Councilmember Assigned Boards and **Commissions**
- Additional Info



Consumer **Price Index**

March 2023 and March 2024







Consumer Price Index – West

- March 2023 reported 4.7%
- Total CPI W 8.5%

March 2024 reported 3.8%



Applying CPI - W

Examples of Salaries

	Current 2024 Salary Rates										
Mayor Mayor Pro Tempore Councilmem											
Monthly	\$3,163.00	\$2,750.00	\$2,474.00								
Annual	\$37,956.00	\$33,000.00	\$29,688.00								
2025	Salaries (Monthly/An	nual) (Two-Year Avera	ge CPI-W*)								
CPI-W	Mayor	Mayor Pro Tempore	Councilmembers								
4.25%	3,297.43	2,866.88	2,579.15								
Annual	39,569.13	34,402.50	30,949.74								
	2026 Salaries	(Monthly/Annual)									
CPI-W	Mayor	Mayor Pro Tempore	Councilmembers								
4.25%	3,437.57	2,988.72	2,688.76								
Annual	41,250.82	35,864.61	32,265.10								

2025 Salaries (Monthly/Annual) (2023 CPI-W/2024 CPI-W)					
CPI-W	Mayor	Mayor Pro Tempore	Councilmembers		
4.70%	3,311.66	2,879.25	2,590.28		
Annual	39,739.93	34,551.00	31,083.34		
2026 Salaries (Monthly/Annual)					
CPI-W	Mayor	Mayor Pro Tempore	Councilmembers		
3.80%	3,437.50	2,988.66	2,688.71		
Annual	41,250.05	35,863.94	32,264.50		
2025 Salaries (Monthly/Annual) (Two-Year Combined CPI-W)					
CPI-W	Mayor	Mayor Pro Tempore	Councilmembers		
8.50%	3,431.86	2,983.75	2,684.29		
Annual	41,182.26	35,805.00	32,211.48		
2026 Salaries (Monthly/Annual)					
CPI-W	Mayor	Mayor Pro Tempore	Councilmembers		
8.50%	3,723.56	3,237.37	2,912.45		
Annual	44,682.75	38,848.43	34,949.46		



Comparator **Salaries**

Council - Manager





Salaries of Elected Officials


Form of Government: Council - Manager

City	Mayor	Mayor Pro Tempore	Councilmember	Population
Bellevue, WA	2,829	2,539	2,394	155,000
Kennewick, WA	1,600	1,500	1,400	87,120
Kirkland, WA	4,000		3,200	96,710
Lakewood, WA	1,855	1,740	1,625	64,620
Pasco, WA	1,450		1,115	82,220
Richland, WA	1,519		1,269	
Sammamish, WA*	1,476	1,320	1,320	68,410
Spokane Valley, WA	2,250		1,800	108,800
Tacoma, WA	9,766	5,512	4,960	225,100
Vancouver, WA	3,163	2,750	2,474	202,600
Yakima, WA	1,375	1,175	1,075	99,370



City Employee COLA

COLAs Received in 2023 and 2024







Non- Union City Employee COLA


January 2023 – 5%

January 2024 – 5%



Assigned Boards and Commissions

Councilmembers assigned as primary or alternate





Boards & Commissions Assignments

Assigned Councilmembers

Councilmember	Primary	Alternate	Required
Anne McEnerny-Ogle – Mayor	11	3	6
Erik Paulsen – Mayor Pro Tempore	8	1	5
Bart Hansen – Councilmember	2	3	1
Diana Perez – Councilmember	4	1	1
Kim Harless – Councilmember	4	1	2
Sarah Fox – Councilmember	5	2	1
Ty Stober – Councilmember	6	1	1

Per Policy 100-33 Required – 8; By Choice or Asked to Join – 6; Mayor/Mayor Pro Tempore Required - 4



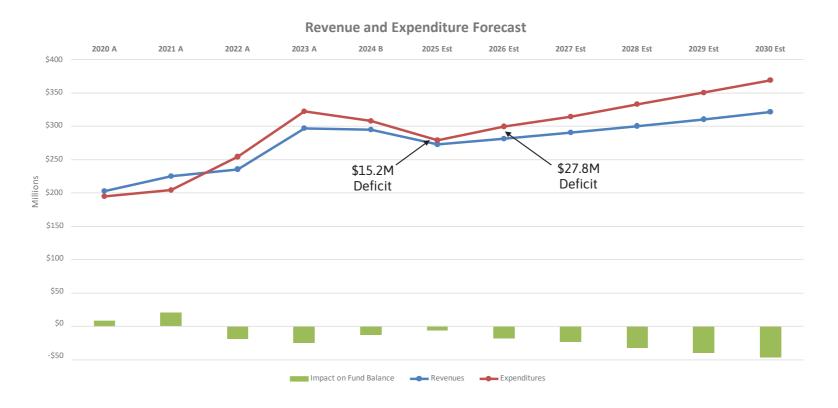
Additional Information

2025 - 2026 Projected Budget Deficit is 43 Million






2025-2030 General, Street, and Fire Funds Forecast



Additional Information

Elected Officials Benefit Information





Benefits Overview





- Medical/Vision/Dental
- HSA/FSA
- EAP & LifeBalance through Canopy
- Optional Deferred Comp PERS & 457
- AFLAC/LegalShield/529
- City Provided Basic Life & AD&D



Healthcare Premiums

Councilmembers are Considered Fulltime

Healthcare Plan	Employee Only	EE + Spouse	EE+ Children	Family
Regence PPO w/Vision	104.22	314.98	257.61	467.97
HD Regence	87.47	183.72	157.43	253.71
Kaiser	148.29	366.87	323.19	585.47
HD Kaiser	98.69	197.32	177.73	295.98
Delta Dental – Buy Up	2.86	5.03	6.56	8.75
Kaiser Dental	0	0	0	0


Medical Opt Out - \$431.42



Discussion







Next Meeting Dates

- July 9th Aspen Community Room 1st floor
- July 16th Birch Conference Room 2nd floor – may change*
- July 23rd Birch Conference Room 2nd floor



Thank You Slide









Salary Review Commission

Kelsey Sanfilippo

Classification & Compensation Analyst Human Resources July 9, 2024

Salary Schedule – City Charter Options

Section 2.18(d)

- Set salaries with increases based on the Charter designated Consumer Price Index (CPI)
- 2. Propose salary increases at more than the CPI, subject to voter approval.

- 3. Freeze salaries by adopting no salary adjustments
- 4. Decrease salaries (only affects councilmembers elected to a new term after adoption)






Information Requested

- Salary Impacts to **Budget Deficit**
- Salary Placeholder in **Projected Budget**



Salary Impacts to **Budget Deficit**

Review Options





Examples of Salaries – Presented at July 2 Meeting

With Corrected Salaries

Current 2024 Salary Rates			
	Mayor	Mayor Pro Tempore	Councilmembers
Monthly	\$3,163.00	\$2,750.00	\$2,474.00
Annual	\$37,956.00	\$33,000.00	\$29,688.00
2025 Salaries (Monthly/Annual) (Two-Year Average CPI-W*)			
CPI-W	Mayor	Mayor Pro Tempore	Councilmembers
4.25%	3,297.43	2,866.88	2,579.15
Annual	39,569.16	34,402.56	30,949.80
2026 Salaries (Monthly/Annual)			
CPI-W	Mayor	Mayor Pro Tempore	Councilmembers
4.25%	3,437.57	2,988.72	2,688.76
Annual	41.250.84	35.864.64	32,265,12


2025 Salaries (Monthly/Annual) (2023 CPI-W/2024 CPI-W)			
CPI-W	Mayor	Mayor Pro Tempore	Councilmembers
4.70%	3,311.66	2,879.25	2,590.28
Annual	39,739.92	34,551.00	31,083.36
2026 Salaries (Monthly/Annual)			
CPI-W	Mayor	Mayor Pro Tempore	Councilmembers
3.80%	3,437.50	2,988.66	2,688.71
Annual	41,250.00	35,863.92	32,264.52
2025 Salaries (Monthly/Annual) (Two-Year Combined CPI-W)			
CPI-W	Mayor	Mayor Pro Tempore	Councilmembers
8.50%	3,431.86	2,983.75	2,684.29
Annual	41,182.32	35,805.00	32,211.48
2026 Salaries (Monthly/Annual)			
CPI-W	Mayor	Mayor Pro Tempore	Councilmembers
8.50%	3,723.56	3,237.37	2,912.45
Annual	44,682.72	38,848.44	34,949.40



Budget Savings if No Salary Increase This Shows the Salary Increases Based on CPI-W

2025 Salary Increase	Mayor	Mayor Pro Tempore	Councilmembers
4.25% Increase	\$1,613.16	\$1,402.56	\$1,261.80
4.70% Increase	\$1,783.92	\$1,551.00	\$1,395.36
8.50% increase	\$3,226.32	\$2,805.00	\$2,523.48
2026 Salary Increase	Mayor	Mayor Pro Tempore	Councilmembers
4.25% Increase	\$1,681.68	\$1,462.08	\$1,315.32
3.80% Increase	\$1,510.08	\$1,312.92	\$1,181.16
8.50% increase	\$3,500.40	\$3,043.44	\$2,737.92
Salary Increase Precentage	2025	2026	Total Salary Impact
4.25% Increase	\$4,277.52	\$4,459.08	\$8,736.60
4.70% Increase	\$4,730.28		
3.80% Increase		\$4,004.16	\$8,734.44
8.50% increase	\$8,554.80	\$9,281.76	\$17,836.56






Salary Placeholder

 The projected budget shows a 4.25% salary increase




Discussion







- July 16th Birch Conference Room 2nd floor – 6pm
- July 23rd Birch Conference Room 2nd floor – 3pm





Thank You Slide







Salary Review Commission

Meeting Summary/Meeting Minutes

July 9, 2024 3:00 p.m. – 4:00 p.m. 415 W. 6th St. Vancouver, WA

Commissioner/Board Members Present: Patricia Bilker, Margot Rice, Scott Kibota, Tyler Clifford, Tyler Freedman, Greg Chaimov
Commissioner/Board Members Absent: Patricia Stepp
Staff Present: Kelsey Sanfilippo, Becky Rude, Jennifer Amadeo
Guests: Carmen De Leon (community member), Kimberlee Goheen Elbon (community member)

TIME	TOPIC	DISCUSSION	ACTION
			REQUIRED
3:01	Session	Chair Chaimov called the meeting to	
p.m.	Begins	order and conducted roll call.	
	Adoption of Minutes	Greg referred to a notation at the end of the minutes around the community	
	rinutes	forum where community member, Carmen requested the City conduct a survey. Kelsey clarified that was a suggestion from the community member expressing their desire for that to happen as well as HR Director, Antoinette Gasbarre indicating a high- level survey did go out and results would be forthcoming. Corrections were detailed to correct the spelling and addition of commission members.	
		With those updates acknowledged, Margot Rice moved to approve the minutes and Tyler Freedman seconded. After a vote, the motion to approve minutes was approved and passed	
		unanimously.	

Members

Greg Chaimov *Chair*

Tyler Freedman *Vice Chair*

Patricia Bilker Margot Rice Patricia Stepp Tyler Clifford Scott Kibota

City of Vancouver Salary Review Commission

415 W. 6th St. P.O. Box 1995 Vancouver, WA 98668 (360) 487-8420 TTY: (360) 487-8602 www.cityofvancouver.u

Review	of
Request	ed
Informa	tion

Kelsey shared another presentation of requested information. The four (4) options the Salary Review Commission can adopt regarding salaries was displayed and discussed:

- A salary increase based on CPI
- 2. A salary increase at more than the CPI, subject to voter approval
- 3. A salary freeze
- 4. A decrease that would only affect newly elected councilmembers after ordinance adoption

Kelsey also shared the various salary impacts to budget deficit as well as salary saving depending on the commission's decision.

Kelsey indicated a salary placeholder

Kelsey indicated a salary placeholder included in the projected budget that considered the CPI-W 4.25% increase.

Greg asked for a rough approximation of costs per council member.

Kelsey worked on the math but acknowledged the number would not be the total impact.

Commission Discussion

Greg opened the floor to the rest of the commission to hear thoughts and suggestions.

Margot suggested to freeze the salaries.

Tyler Clifford agreed and mentioned the optics behind potentially granting councilmembers an increase in the wake of the budget deficit and potential employee layoffs. Tyler added it was an opportunity for council to lead by example and understood the conversation would be different if council worked full time hours and depended on the appointment for their livelihoods.

Margot added that council get full time benefits for their part time appointment.

Tyler Clifford added that council would still be in a good range among comparable cities even if they did not get an increase and would not deter people from running for a seat in the future.

Tyler Freedman shared his general agreement and mentioned that \$18,000 in the scope of a deficit of millions of dollars would not have much impact, but it would be setting a precedent.

Greg mentioned he watched the City's previous discussion on the budget which asked public safety departments to cut 5% and the rest of the departments to cut 15% even with new tax increases. Greg said these cuts will likely include employee reductions.

Patricia Bilker agreed it was not feasible to propose an increase.

Kelsey presented the annual costs for all council salaries was approximately upwards of \$19,000.

Scott Kibota also agreed with group saying it would be difficult information to convey to propose a raise when employees may be getting cut.

Greg asked if wage increases have already been negotiated for non-union staff and if wage cuts were likely? Tyler asked if a Cost of Living Adjustment (COLA) was given?

Kelsey confirmed that information has not been given on next year's salaries and the City would be bargaining three (3) contracts before the end of the year.

Greg proposed a motion to prepare an ordinance to freeze the salaries for the Mayor, Mayor Pro Tempore, and councilmembers. Patrica Bilker seconded the motion and was taken to vote.

The motion was unanimously passed.

Community Forum

The Salary Review Commission welcomes in person and/or written comments from the public in every meeting. Community members, Kimberlee Goheen and Carmen De Leon expressed their dissatisfaction

	with the City Council's decisions and direction.	
Good of the order	Greg said the commission will reconvene next week in City Hall's Birch Conference room for the first public hearing. Margot mentioned she would likely miss the next meeting.	
Next Meetings	There are two subsequent meetings/public hearings scheduled for the commission. The next meeting will be a public hearing in Birch Conference Room at City Hall at 6:00 p.m. on July 16 th .	
1 - 1	Chair Chaimov adjourned the meeting.	
p.m.		